CRESSIONAL SERVICES, INC.



Arizona BOARD OF COSMETOLOGY 2019

Aesthetician

Candidate Handbook

Examination Content/CIBs Developed and Owned© by: National-Interstate Council of State Boards of Cosmetology ("NIC")

Contents

Quick Reference	3
Application Process	4
Introduction	5
State Licensure Requirements	5
Examination Fees	5
Refund Policy	5
Special Accommodations	6
PCS Account Set-Up	6
PCS Application	7
Logging into your Homepage	8
Registration Status	8
Reprinting Documents	9
Examination Rescheduling	10
Application Approval Process	11
Examination Scheduling	12
Theory Examination Scheduling	12
Practical Examination Scheduling	12
Examination Day Requirements	13
General Examination Policies	14
Examination Results	15
Change of Information	16
Formal Complaints	16
Examination Guidelines	17

Quick Reference

STEP ONE: READ CANDIDATE HANDBOOK

- Apply for Licensure with Arizona Board
- Register for Examinations with PCS

STEP TWO: TAKE EXAMINATIONS

- Please select your preferred location and TBD when completing your online application. You will be
 assigned the next practical examination date in the location you selected once your application has
 been approved
- Upon approval, schedule and take Theory Examination with Prometric
- Upon approval, take Practical Examination on date scheduled with PCS

CONTACT INFORMATION

Professional Credential Services (PCS)

Regular Mailing Address

Attn: Arizona Coordinator

P.O. Box 198768

Nashville, Tennessee 37219-8768

Customer Service: (888) 822-3272 Email: azcos@pcshq.com Website:

http://www.pcshq.com

Prometric

Scheduling: (800) 895-3926 Website: www.prometric.com

Arizona Board of Cosmetology

Regular Mailing Address

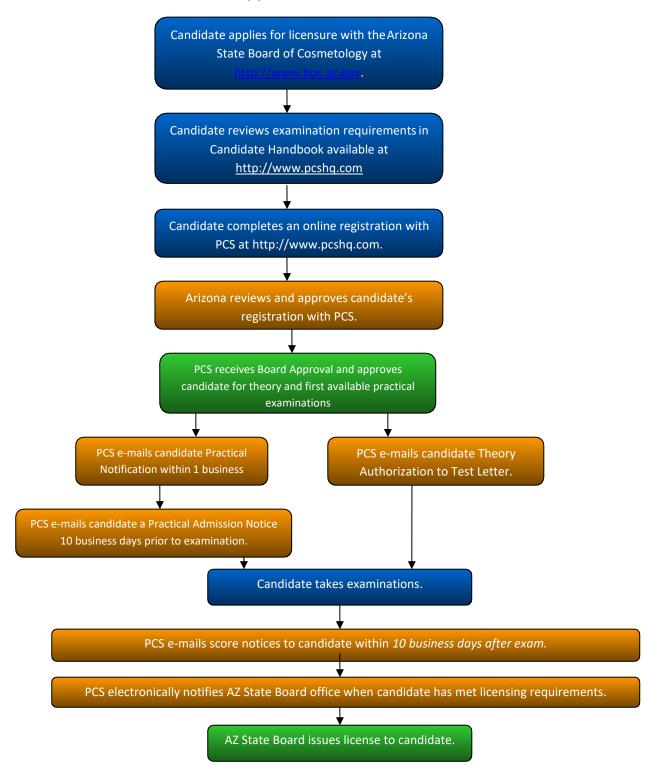
1740 W Adams Suite #4400 Tempe, Arizona 85007

Telephone: (480) 784-4539, ext. 240

Fax: (480) 784-4962

Website: http://www.boc.az.gov
E-mail: azboard@azboc.gov

Application Process



Introduction

The Candidate Handbook is intended to help you to prepare and to understand the processes and procedures for applying for licensure and for scheduling your examination(s). The Arizona Board for Cosmetology (the "Board") is responsible for licensing and regulating the profession of Instructor in the State of Arizona. The Board has contracted with Professional Credential Services ("PCS") to provide administrative examination services. The Board, through PCS, will exclusively use the National-Interstate Council of State Boards of Cosmetology ("NIC") examinations. Any questions regarding your application or eligibility should be directed to the State Board office. The State Board will have the final authority to approve the issuance of a license.

State Licensure Requirements

Eligibility Requirements

If you wish to obtain a license in the state of Arizona, please contact the Arizona State Board office at (480) -784-4539, ext. 240 or visit http://www.azboc.gov.

Reinstatement

If you wish to reinstate your expired Arizona license, please contact the Arizona State Board office at (480) -784-4539, ext. 240 or visit http://www.azboc.gov.

One Year Limit

Pursuant to Arizona law, if one year or more elapses between your initial examination and reexamination, you shall take both the written and practical parts of the examination. If you do not pass the theory and practical within one year of the first examination taken you must register again with PCS for both examinations and apply with the Arizona State Board.

Examination Fees

Examination Type	First Time Fees	Re-Exam Fees
Instructor Theory & Practical	\$ 177.00	\$ 177.00
Instructor Theory	\$ 100.00	\$ 100.00
Instructor Practical	\$ 77.00	\$ 77.00

Fees may be paid online with a credit card (Master Card, Visa or Discover) or call 1-888-822-3272 in order to submit your fees via money order or certified check by requesting an invoice. Your application will not be considered complete until payment has been received. Incomplete applications will be processed for the next available practical exam date once all required information has been received by PCS.

You must sit for at least one examination within one calendar year of your registration date with PCS or the examination fees are no longer valid.

Refund Policy

Please carefully review this handbook and your state laws, rules and regulations prior to making payment. **All fees are non-refundable.**

! Candidates are especially encouraged to carefully review licensing requirements for testing PRIOR to completing an online application with PCS. <u>If testing is not required, fees are non-refundable.</u>

Special Accommodations

If you require special accommodations under the Americans with Disabilities Act, you must submit a request to the Arizona State Board office (480) -784-4539, ext. 240 or visit http://www.azboc.gov.

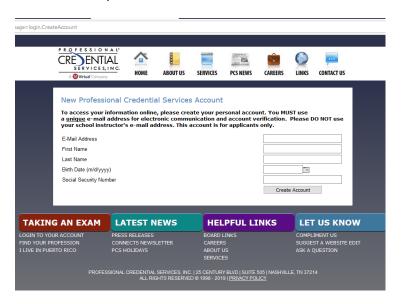
PCS Account Set-Up

Before you are able to complete an online application with PCS, you must first become a registered user within the website. To do so, please follow the steps below.

- 1. Go to http://www.pcshq.com
- 2. Click Applicants & Candidates
- 3. Click Cosmetology & Barbering
- 4. Click Arizona
- 5. Click Cosmetology

Step 2:

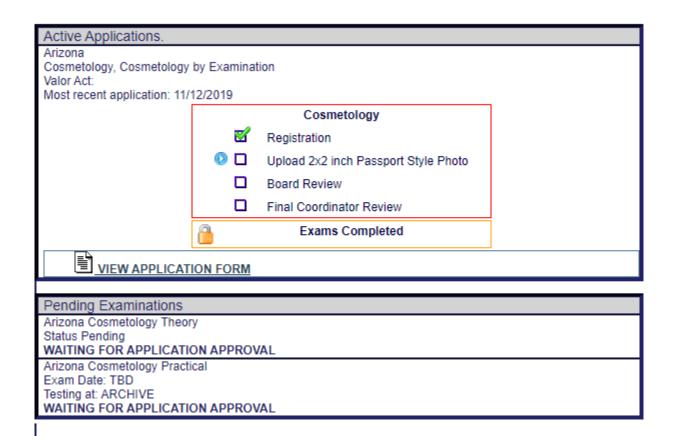
- 1. Click **Create an Account** (if this is your first time)
- 2. *Creating a PCS Account (first time users only)*; enter valid, unique e-mail address, your first and last name, date of birth, and Social Security number.
- 3. Click Create Account
- 4. Check your e-mail account for a PCS system generated e-mail.
- 5. Click the link in the e-mail to verify account information and create PCS password.
- 6. Click Create Account
- A unique e-mail address must be provided to create a PCS Account (i.e. more than one user cannot provide the same e-mail address).



PCS Application

Once you have created your PCS account, you are then ready to complete the online application. To do so, please follow the steps below.

- 1. Complete steps 1-6 listed above.
- 2. Enter e-mail address and password provided during account set-up.
- 3. You are now in the online application; select appropriate license type (i.e. Cosmetology).
- 4. Continue with online application until all required fields have been completed.
- 5. Choose the examinations you wish to take.
- 6. Select Payment Option.
- ! You must complete the online application using your legal name the name which appears on your current government issued photo identification (i.e. Driver's License).
- ! A unique e-mail address must be provided to create a PCS Account (i.e. more than one user cannot provide the same e-mail address).



PCS Candidate Homepage

Logging into your Homepage

- 1. Go to http://www.pcshq.com
- 2. Click Client Portal
- 3. Enter e-mail address and password
- 4. Click Log In



Registration Status

You may check the status of your online registration 24/7 by logging into your PCS account. As items are received, green checkmarks will appear under the application Approval Requirements section of the Active Applications box.

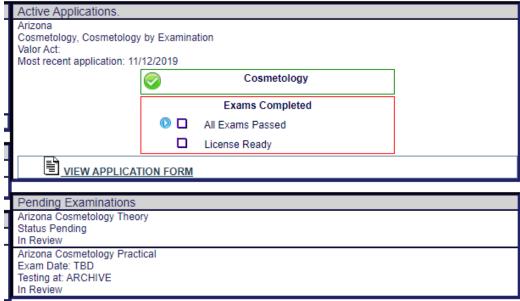
Unapproved Registration

- Registration will show "Coordinator Review"
- 2x2 Photo
- "Board Review"
- Practical Exam Date will show "TBD" no date has been assigned



How do I know if my application is approved?

If an application has been approved, a green check will appear in the Final Review Box under Active

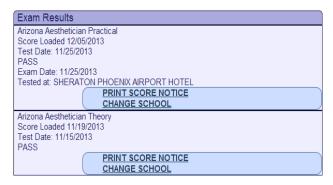


Applications. 1


Reprinting Documents

You may reprint information concerning your examinations, payment receipts, and/or scores by logging into your Homepage.

- Click Print Score Notice option next to item you wish to reprint.
- Click **Admission Notice** option next to item you wish to reprint.



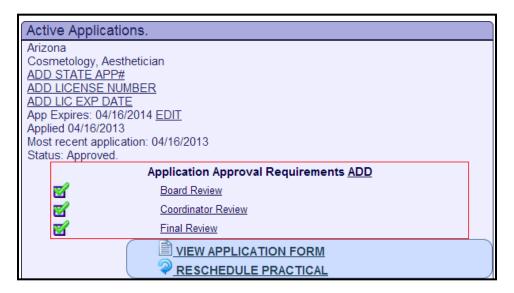
Click Reprint option next to item you wish to print.




Examination Rescheduling

If you have missed or failed an examination, you may reschedule online with a credit card by logging into your Homepage.

• To reschedule practical examination, click **Reschedule Practical** under the Active Applications box.



• To reschedule theory examination, click **Reschedule Theory** under the Active Applications box.



Application Approval Process

Once an online registration has been completed, the State Board Office will receive notification to review your file. If eligible, the State Board Office will approve your registration and notify PCS. PCS will then assign you to the first available practical examination (date based on State Board approval date and seating availability) and forward a notification to Prometric regarding your theory examination.

Examination Notification

Once your application has been approved, PCS will forward the following notifications via e-mail.

- 1. A Theory Authorization to Test (ATT) letter will be sent via e-mail within one business day.
- 2. A Practical Notification providing you with the date of your assigned exam will be sent via e-mail within one business day.
- 3. A Practical Admission Notice confirming your assigned date, time, and location will be sent via email 10 business days prior to your examination date.

If you do not receive any e-mails within the time frame listed above, it is your responsibility to check your PCS account and reprint this information. If you are unable to access your account, it is your responsibility to contact PCS at (888) 822-3272.

Examination Scheduling

Theory Examination Scheduling

Once you have received your ATT letter, you must contact Prometric to schedule your theory appointment. Upon receipt of your ATT letter, you may request to take the theory examination by logging onto the **Prometric** website at **www.prometric.com**. Select **SCHEDULE MY TEST** and follow the prompts given for each screen. You will need to enter your eligibility number (identified as Candidate ID# on your ATT) listed on your letter. You can also contact Prometric's Toll-Free Telephone Support at **(800)895-3926**.

Theory Rescheduling Policy

You may reschedule your theory examination without forfeiting your fee by contacting **Prometric at least 6 business days prior to your scheduled date**. Fees will be forfeited if you attempt to reschedule in four or less days prior to your scheduled examination. You can call Prometric's automatic system at **(800)895-3926** using a touch-tone phone (24 hours a day) to cancel or reschedule your examination. **If you cancel your exam the fees will be forfeited.**

Practical Examination Scheduling

When you register online, the board approval process will occur. Once you have been approved by the board, you will automatically be scheduled for the first available practical examination date. You <u>must</u> be prepared to take the first available practical examination. You will be notified via e-mail of your practical examination date. If you are unable to take your practical examination on the date you are assigned, a rescheduling fee will be required.

Practical Rescheduling Policy

To reschedule the exam at no charge, please contact PCS 14 business days before the exam date. Rescheduling for the practical examination is not permitted without a re-exam fee unless you are hospitalized or involved in a traffic accident on the way to the test center which prevents you from arriving on time. In these cases, your request will be considered when you upload documentation onto your homepage.

Inclement Weather Policy

In the event of inclement weather or similar emergency, a scheduled examination may be canceled or delayed. However, this decision is made only in rare instances and at the discretion of PCS and/or Prometric. If a test center is open for testing, and you choose not to appear for your scheduled examination, your fee will be forfeited. You will have to reschedule your appointment and resubmit the appropriate fee to PCS. If you have reason to question whether a center will be closed due to an emergency, please call PCS to make inquiries regarding the practical examination and Prometric for inquiries regarding the theory examination.

Examination Day Requirements

What do I need to take with me to the examination?

- Admission Notice (practical) or ATT Letter (theory)
- A current 2" x 2" passport type <u>color</u> photo (selfies are not accepted)
- Two (2) forms of identification one form must be a government issued photo ID (see below)
- Examination Supplies (if taking practical examination see NIC Content Outline page)
- If you fail to bring these items, you will not be permitted to test and a rescheduling fee will be required. **NO EXCEPTIONS**

Acceptable Forms of Identification

Both forms of Identification must be listed under the name which you applied.

Primary ID (current, non-expired Governments Issued ID) Photo Copies will not be accepted

- State issued Driver's License
- State issued Identification Card
- US Government issued Passport
- US Government issued Military Identification Card
- US Government issued Alien Registration Card

Secondary ID (signature, non-expired) Photo Copies will not be accepted

- Credit Card or Debit (ATM) Card
- Social Security Card
- US issued Birth Certificate
- An alternate form of Primary ID (i.e. if you have a Driver's License, you can bring your US Passport as a Secondary ID)
- Student ID and employment ID are NOT acceptable forms of Identification.
- If you fail to bring proper identification or your names do not match, you will not be permitted to test and a rescheduling fee will be required. **NO EXCEPTIONS**

Arrival

! You must arrive at the test center at least forty-five (45) minutes prior to your examination for registration. Registration will close 15 minutes before the exam start time listed on you Admission Notice. If you arrive after registration has closed, you will not be permitted to test and a rescheduling fee will be required.

General Examination Policies

Security Policy

Suspected security breaches during either the theory or practical test administrations, such as an act of impersonation, creating a disturbance, giving or receiving unauthorized information or aiding other candidates, attempting to remove test information by any means, possessing prohibited materials or sharing supplies may be sufficient cause to dismiss you from the examination site or to invalidate or cancel your scores. Suspected breaches may be identified by observation or suspicion by the test center staff, or may be evidenced by subsequent statistical analysis of examination materials. PCS reserves the right to investigate each incident of misconduct and will report such incidents directly to the Board. The Board will make all final decisions on examination score invalidations or cancellations. **No visitors, guests or children are allowed in the test center.**

Copyrighted Examination Questions

All test questions are the express copyrighted property of NIC. It is forbidden under federal copyright law to copy, reproduce, record, distribute or display these test questions by any means, in whole or in part. Doing so may subject you to severe civil and criminal penalties, including prison incarceration and/or fined up to \$250,000 for criminal violations.

Prohibited Items

No food, beverages, purses, notebooks, magazines, backpacks, briefcases, hats, caps, reference books or electronic devices such as cameras, computers or computerized devices, iPods, radios, recording devices, portable fax machines, cellular telephones, calculator watches, reproduction equipment, smoking or the use of tobacco are strictly prohibited in the examination room. Failure to comply with any of these conditions will result in you being dismissed immediately, and your actions reported to the proper authorities. PCS is not responsible for <u>any</u> personal items brought to the examination site.

Environmental Distracters

Although every attempt is made to provide a quiet and comfortable test environment, noise and room temperature may be an unforeseen and unavoidable distracter. It is suggested that you wear the type of clothing that would allow you to adapt to a cooler or warmer climate at the testing site.

Examination Results

Score Notices

An official score notice will be e-mailed to you at least 10 business days after your examination date. An unofficial pass or fail notice will be provided to you by Prometric after you take the theory examination. If you do not receive an e-mail within this time frame, you may print a score notice by logging into your PCS account.

State Score Requirements

The minimum score required to pass both the theory and practical examination is 75. If you fail an examination, PCS will provide a strengths and weakness report (located at bottom of score notice) and information on how to re-apply online. Once you pass both the theory and practical examination, you will receive a *Notice of Completion*.

Once all required examinations have been passed, PCS will electronically notify the Arizona Board office of your status so that your license can be issued.

Change of Information

Complete the *Change of Address/Name Form*, which can be downloaded in the *Forms* section of the Arizona Cosmetology page on PCS' website, www.pcshq.com. All applicable areas of this form should be completed in order for PCS to properly locate and update your account.

If you need to update your name, you must provide a copy of your marriage certificate, divorce decree or other court documentation that confirms your name change.

Please upload this document and any other documentation to your account or you can mail to PCS at the address on page 2.

Formal Complaints

Directions

If you have a complaint regarding any aspect of the application and examination process, you must submit a formal written complaint. Complaints regarding examinations must be mailed or emailed to PCS within 48 hours of incident. Written complaint must include the following information.

- First and Last Name
- Last four digits of Social Security Number
- State in which you are applying for a license
- Examination Date & Location if applicable
- Details of Complaint

Send Complaint to:

Professional Credential Services, Inc. examcomplaints@virtualinc.com

Complaint Review Process

Upon receipt of your complaint, PCS will thoroughly review all necessary information. A reply will be sent to you within 5-7 business days.

Examination Guidelines

The Arizona State Board of Cosmetology requires you to be examined on the following services on the practical examination:

Core Domain Services

- Work Area, and Client Preparation, and Set up of Universal Supplies (Client 1)
- Cleansing of the Face with Product
- Exfoliating the Face with Product
- Massaging the Face with Product
- Work Area, and Client Preparation, and Set up of Supplies (Client 2)
- Hair Removal of the Eyebrows by Tweezing and Using Simulated Soft Wax
- Facial Mask and Conclusion of Facial Services
- Facial Makeup
- Blood Exposure

Additional Services determined by the Board:

- Particle Microdermabrasion on the Forehead
- Eyelash Enhancement

Prohibited Items: Aerosol products are not permitted at any time during the examination.

Kit size must be no larger than 30" x 30". For safety reasons, all kits must fit entirely under the table areas.

Dress Code

The Arizona State Board of Cosmetology requires all candidates to dress professionally, as you would when you are working in a shop. Lab coats, smocks or medical scrubs (top and bottom scrub) must be worn at state examinations. NO APRONS ALLOWED. You are not allowed to have your name, your school name, or a shop name on your professional attire or kit. Candidates who fail to adhere to this dress code will not be admitted into the examination room (Reschedule fee required)

Please see the attached NIC Candidate Information Bulletin for details on what you will be tested on for both your theory and practical examinations, a checklist of items that will be needed for your practical examination, and references used for both examinations.

Best wishes on passing your examinations and a successful career in your chosen profession!



NATIONAL ESTHETICS THEORY EXAMINATION

CANDIDATE INFORMATION BULLETIN

Please visit your examination provider's website for the most current bulletin prior to testing.

The National Esthetics Theory Examination is the licensure examination for Estheticians, which is developed by the National-Interstate Council of State Boards of Cosmetology (NIC). This bulletin contains IMPORTANT INFORMATION regarding the examination, including content outline covered by the theory examination, sample questions and answers, and references. The time allowed for the Esthetics Theory Examination is 90 minutes.

PLEASE REVIEW ALL INFORMATION CAREFULLY.

IMPORTANT INSTRUCTIONS

- Do not leave the examination area without permission. Permission must be obtained to leave the examination area for any reason, including restroom usage or at the completion of the examination. <u>Picture ID is required for re-entry into examination.</u>
- With the exception of verbal instructions, the proctors and examination administration personnel are not allowed to communicate with candidates.
- If you have an emergency situation please notify the proctor.
- The following provides examples of materials and actions that are prohibited during the examination administration:
 - Possession of cellular phones, pagers, tablets, computers, projectors, cameras, or any other electronic or recording devices, printed materials, or handwritten notes.
 - Communicating to other candidates.
 - Exhibiting disruptive behavior.
 - The above referenced items or actions are not an exhaustive list. Failure to comply with any of these conditions or exhibiting ANY behavior that suggests an effort to cheat will result in your immediate dismissal from the examination and your actions reported to the proper authorities.

ESTHETICS THEORY EXAMINATION CONTENT OUTLINE

1. SCIENTIFIC CONCEPTS (55%)

- A. Apply knowledge of infection control procedures related to:
 - 1. Microbiology
 - a. Bacteria
 - b. Viruses
 - c. Parasites
 - d. Fungi
 - 2. Infection control
 - a. Levels of infection control
 - i. Cleaning and Sanitation
 - ii. Disinfection
 - iii. Sterilization
 - b. Methods of infection control
 - i. Heat
 - ii. Chemical Agents
 - 3. Safety procedures and guidelines
 - b. Blood exposure/contact

- B. Demonstrate an understanding of basic knowledge of human physiology and anatomy related to:
 - 1. Cells
 - a. Structure
 - b. Growth and reproduction
 - 2. Tissues
 - a. Epithelial
 - b. Connective
 - c. Nerve
 - d. Muscular
 - 3. Organs and their function (e.g. skin, lungs, heart)
 - 4. Systems and their functions (e.g., muscular, integumentary, nervous)
- C. Demonstrate an understanding of histology and physiology of the skin related to:
 - 1. Structure and function of the layers of the skin
 - 2. Structure and function of the glands
 - 3. Structure of the hair follicle
 - 4. Functions of the skin (e.g., protection, temperature regulation, absorption)
- D. Demonstrate an understanding of skin disorders and diseases related to:
 - 1. Disorders of the sebaceous gland (e.g., acne, millia, seborrhea)
 - 2. Disorders of the sudoriferous gland (e.g., hyperhidrosis, bromhidrosis, anhidrosis)
 - 3. Contagious diseases (e.g., bacterial conjunctivitis, herpes simplex, tinea)
 - 4. Skin inflammations (e.g., dermatitis, eczema, rosacea)
 - 5. Skin pigmentation (e.g., hyperpigmentation, hypopigmentation)
 - 6. Skin growths (e.g., verruca, moles, keratoma)
 - 7. Skin cancers (e.g., basal cell carcinoma, squamous cell carcinoma, malignant melanoma)
 - 8. Skin lesions (e.g., keloid, scars, ulcers)
- E. Understand composition of body hair related to:
 - 1. Structure and growth of hair
 - 2. Abnormal hair growth (e.g., hirsutism, hypertrichosis)
- F. Demonstrate an understanding of basic chemistry including the composition and purpose of cosmetic products related to:
 - 1. Ingredients (e.g., peptides, humectants)
 - 2. Labeling
 - 3. Function (e.g., hydration, protection, cleanse)
 - 4. Acidity/Alkalinity (i.e., pH)

2. SKIN CARE AND SERVICES (45%)

- A. Demonstrate an understanding of performing a client consultation and documentation related to:
 - 1. Skin analysis
 - a. Fitzpatrick scale
 - b. Skin type
 - c. Skin condition
 - 2. Client records (e.g., health history, intake form, consultation chart)
 - 3. Treatment protocol
 - 4. Contraindications for skin services
- B. Demonstrate an understanding of cleansing procedures
- C. Demonstrate an understanding of steaming procedures (i.e., towel and steamer/vaporizer)
- D. Demonstrate an understanding of exfoliation procedures related to:
 - 1. Chemical (e.g., AHA, BHA, enzymes)
 - 2. Physical (e.g., scrubs, brushing, microdermabrasion)
 - 3. Gommage

- E. Demonstrate an understanding of extraction procedures
- F. Demonstrate an understanding of massage movements and effects
- G. Demonstrate an understanding of the use of masks related to:
 - 1. Clay/Mud
 - 2. Gel
 - 3. Rubberized
 - 4. Cream
- H. Demonstrate an understanding of hair removal methods and procedures related to:
 - 1. Waxing (i.e., hard and soft)
 - 2. Tweezing
- I. Demonstrate an understanding of principles of and procedures for makeup application related to:
 - 1. Analysis of face shapes and features
 - 2. Color theory
 - 3. Applications
- J. Demonstrate a knowledge of the use of electrical equipment during skin services related to:
 - 1. Magnifying lamp
 - 2. Wood's lamp
 - 3. Facial steamer/vaporizer
 - 4. High frequency machine
 - 5. LED therapy
 - 6. Microdermabrasion
 - 7. Microcurrent
- K. Demonstrate a basic knowledge of other services related to:
 - 1. Body treatments
 - 2. Eyelash extensions

ESTHETICS SAMPLE QUESTIONS

The following sample questions are similar to those on the NIC Esthetics Theory Examination. Each question is followed by four answer options. Only one option is correct. Correct answers (keys) are listed following the sample questions.

- 1. What is the term for the scientific study of the skin?
 - a. Myology
 - b. Angiology
 - c. Physiology
 - d. Dermatology
- 2. A product containing antiseptic reaches what level of decontamination?
 - a. Disinfection
 - b. Sterilization
 - c. Ionization
 - d. Sanitation
- 3. Which of the following is also referred to as the basal layer?
 - a. Stratum granulosum
 - b. Stratum lucidum
 - c. Stratum germinativum
 - d. Stratum corneum

- 4. During the anagen phase of hair growth, the hair is
 - beginning to destroy itself.
 - actively growing.
 - shedding. c.
 - disconnecting from the papilla.
- 5. A new client schedules for a series of chemical exfoliation treatments. When should the consultation form be reviewed and signed?
 - a. Monthly
 - b. Annually
 - At the first treatment
 - d. At each treatment
- 6. Dilated capillaries that can be seen beneath the surface of the skin are known as
 - a. seborrhea.
 - b. keratoma.
 - c. telangectasia.
 - d. dehydrated.
- 7. Melanocytes that are more active will produce
 - lighter skin.
 - b. darker skin.
 - c. sebaceous skin.
 - d. dry skin.
- In addition to softening sebum, another function of a facial steamer is to
 - a. oxygenate the skin.
 - b. moisturize the skin.
 - c. decrease circulation.
 - d. detoxify the skin.

Answers

- 3. c 5. d 7. b 4. b 6. c 8. a 1. d

TO TAKE THE NIC **ESTHETICS ONLINE** PRACTICE EXAM

CLICK HERE

OR GO TO:

http://www.iqttesting.com /registrationv2008/quickre gister.aspx

FOR ASSISTANCE, PLEASE CALL IQT AT 1-866-773-1114. (\$39.00 fee applies)

ESTHETICS REFERENCES

PRIMARY REFERENCES

Milady's Standard Esthetics: Fundamentals

2013, 11th Edition

Joel Gerson, Janet D'Angelo, Sallie Deitz et al

Milady

5 Maxwell Drive

Clifton Park NY 12065-2919

www.milady.cengage.com

Salon Fundamentals Esthetics – A Resource for Your Skin Care Career

2007, 11th printing, 2nd Edition, August 2013

Pivot Point International, Inc.

World Headquarters

1560 Sherman Avenue, Suite 700

Evanston, IL 60201

800-886-4247

www.pivot-point.com

NIC Infection Control and Safety Standards

Adopted 1998: Revised October 2002, Revised August 2014

National-Interstate Council of State Boards of Cosmetology

http://nictesting.org/memberinfo/NIC_Health_&_Safety_Standards-_Aug_2014.pdf

SUPPORTING REFERENCES

Salon Fundamentals Esthetics – A Resource for Your Skin Care Career

2007, 10th printing, 2nd Edition, September 2012

Pivot Point International, Inc.

World Headquarters

1560 Sherman Avenue, Suite 700

Evanston, IL 60201

800-886-4247

www.pivot-point.com

Salon Fundamentals Esthetics – A Resource for Your Skin Care Career

2007, 7th printing, 2nd Edition, February 2011

Pivot Point International, Inc.

World Headquarters

1560 Sherman Avenue, Suite 700

Evanston, IL 60201

800-886-4247

www.pivot-point.com

Milady's Standard Esthetics: Fundamentals

2009, 10th Edition

Joel Gerson, Janet D'Angelo, Sallie Deitz et al

Delmar

5 Maxwell Drive

Clifton Park NY 12065-2919

www.delmar.cengage.com



NATIONAL <u>ESTHETICS</u> PRACTICAL EXAMINATION

CANDIDATE INFORMATION BULLETIN (CIB)

EXAMINATION CONTENT AND IMPORTANT ADMINISTRATION INSTRUCTIONS

Please visit your official examination provider website OR www.nictesting.org, for the most current bulletin prior to testing.

The NIC National Esthetics Practical Examination is the licensure examination for Esthetics, which is developed by the National-Interstate Council of State Boards of Cosmetology (NIC).

This bulletin contains IMPORTANT INFORMATION regarding the NIC National Esthetics Practical Examination content and administration for Esthetics core services and additional sections.

• *References* – This document provides a list of references used to develop and support the content covered in NIC examinations <u>and is available at www.nictestingorg.</u>

The references will always be the same for both Theory and Practical examinations.

PLEASE REVIEW ALL INFORMATION CAREFULLY!

IMPORTANT INSTRUCTIONS

- Do not leave the examination area without permission. Permission must be obtained to leave the examination area for any reason, including restroom usage or at the completion of the examination. **Picture ID is required** for re-entry into the examination.
- Candidates are required to bring a supply kit for their own use.
 - o It is the candidate's responsibility to make certain they have a sufficient quantity of supplies that have been properly cleaned and disinfected and that implements are in proper working order.
 - O The kit will be used during the examination as dry storage and is considered part of the work area. The kit must be kept closed (e.g., completely zipped or lid tightly closed) except when removing materials for a particular service.
 - O Candidates may remove items, supplies, etc., from the kit at any time, however nothing may be returned to the kit.
 - All examinations are administered in a testing environment.
 - o Candidates are evaluated at all times. Continue working until you have completed the entire section or time has elapsed.
 - Due to standardization of the NIC National Examinations. Proctors and examiners are required to adhere to the following standards:
 - O The verbal instructions will be read twice for each section of the examination.
 - With the exception of verbal instructions, the proctors are not allowed to communicate with candidates. Candidates requesting information during the examination will be told one of the following statements:
 - "Do the best you can with what you have available."
 - "Do as you were taught."
 - Examiners are not allowed to speak with candidates.
 - o If a candidate experiences an emergency situation, please notify the proctor by raising your hand.
 - Candidates will be given time to set up the universal (also known as general) supplies they will use throughout the examination.

- Each section of the examination has a maximum time allowance, with the exception of those specified as untimed sections.
- Once a candidates have completed all tasks in the section, please step back or turn the hand toward the examiner (in the case of nail sections) to indicate they have finished.
- o In the event that all candidates complete a section <u>before</u> the time has elapsed, the examiners will proceed to the next section of the examination.
- When the timer goes off, all candidates must stop working and step back or turn the hand toward the examiner (in the case of nail services) IMMEDIATELY.
- During all phases of the examination, candidates must follow all appropriate public protection and infection control procedures and maintain a safe work area.
 - o In the event of a blood exposure incident, candidates will be expected to follow the NIC Health and Safety Standards.

Failure to do so may result in your dismissal from the examination.

- Be sure to contact your examination provider to obtain the most current version of, and any addendums, to the NIC Health and Safety standards, OR go to <u>www.nictesting.org</u> for a current downloadable copy.
- If a candidate does not follow infection control procedures or allows the work area to become and remain unsafe, the result may be a failing score for the examination.
- The following provides examples of materials and actions that are prohibited during the examination administration:
 - O Possession of cellular phones, pagers, tablets, computers, projectors, cameras, or any other electronic or recording devices, printed materials, or handwritten notes.
 - o Purses, bags, coats, hats, and any other personal items not directly needed to complete the examination, are not allowed.
 - o Exhibiting disruptive behavior.
 - o Communicating to other candidates or any examiner.
 - The above referenced items or actions are not an exhaustive list. Failure to comply with any of these conditions or exhibiting ANY behavior that suggests an effort to cheat will result in the immediate dismissal from the examination and the candidate's actions reported to the proper authorities.
- All supplies must be labeled in English. When an original manufacturer's label is required, there can be NO handwritten or any other type of labeling. Original manufacturers' labels must have English and may also include other languages. All non-manufacturers created labels must be only in English.
 - o Original manufacturer's labels are *required* for all disinfectants and hand sanitizers.
 - An EPA-registered, hospital-grade disinfectant that demonstrates bactericidal, fungicidal, and virucidal properties must be used. Please refer to the "Suggested Examination Supplies" section to see any further state specific requirements for supplies and products.
 - O Simulated products are *not* allowed for disinfectants and hand sanitizers.
 - o NO AEROSOLS are allowed in the testing environment
 - O Candidates are to perform all tasks, utilizing products and supplies, and as they were taught. There is however, a section titled "Suggested Examination Supplies" provided following the "Content Domains" section of this bulletin for items that a candidate may possibly utilize in a section.

SPECIAL ATTENTION!

The following information is vital and specific to the National Esthetics Practical Examination:

- Candidates will be evaluated on proper designation of materials that are disposed. You are required to bring and use the following supplies for the appropriate disposal of materials:
 - o Container <u>labeled</u> "to be disinfected"
 - o Container labeled "soiled linens"
 - Container labeled "trash"
- It is specified that there is **more than one client** represented for the purpose of this examination. A new client is introduced and must be prepared for during the course of the examination (see Esthetics Practical Examination Content Domains Sections).
- The following sections are **new** to the Esthetics Practical Examination:
 - o Blood Exposure Procedure (Content Domain Section 9)

Candidates are expected to brace any time they are working around the eye and mouth areas.

- Candidates are not allowed to label products as single-use items.
- Use of single-use products may result in a failing score for the examination.

CONTENT DOMAINS

1. WORK AREA AND CLIENT PREPARATION, AND SET UP OF **SUPPLIES (15 minutes)**

Proctor – Verbal Instructions: Read to all candidates:

- "You will prepare your work area for your client."
- "You will set up the universal supplies you will use throughout the examination."
- "You will also set up the supplies for the following sections of the examination:

Cleansing the Face with Product,

Exfoliating the Face with Product, using Implement or Materials, and Including Towel Steaming, Massaging the Face with Product."

- "You will prepare your client for services."
- "You will be expected to follow all client protection, safety and infection control procedures."
- "You will have 15 minutes to complete this section."
- "You will be informed when you have 8 minutes remaining."
- "Do not demonstrate any procedures until the verbal instructions are given and you are instructed to begin."
- "Step back to indicate you have finished."
- (1) "The instructions will be repeated."
- (2) "You may begin."

Candidates will be evaluated on the following tasks:

- 1.1 Disinfects all work areas completely with product labeled in English as EPA registered, hospitalgrade disinfectant
- Sanitizes hands with product labeled in English 1.2
- Universal supplies are labeled in English 1.3
- 1.4 Applies protective covering to model's hair and body
- Items to be disinfected, soiled linens, and trash are disposed of in a correct manner throughout 1.5 section

Proctor – Verbal Instructions: Read if all candidates have stepped back to indicate that they have completed the section before the timing has elapsed:

"All candidates have indicated they have completed this section of the examination, we will now proceed."

Proctor – Verbal Instructions: Read if the timer goes off before all candidates have stepped back:

2. CLEANSING OF THE FACE WITH PRODUCT (10 minutes)

Proctor – Verbal Instructions: Read to all candidates:

- "You will perform cleansing of the face."
- "You will be expected to follow all client protection, safety and infection control procedures."
- "You will have 10 minutes to complete this section."
- "You will be informed when you have 5 minutes remaining."
- "Step back to indicate you have finished."
- (1) "The instructions will be repeated."
- (2) "You may begin."

Candidates will be evaluated on the following tasks:

- 2.1 Cleansing of the Face with Product supplies are labeled in English
- Implements and supplies are visibly clean 2.2
- Cleanses eye area completely 2.3
- Cleanses lips completely 2.4
- 2.5 Distributes cleanser over face
- 2.6 Removes residual cleanser
- 2.7 **Applies toner/astringent**
- Items to be disinfected, soiled linens, and trash are disposed of in a correct manner 2.8 throughout section

Proctor – Verbal Instructions: Read if all candidates have stepped back to indicate they have completed the section before the timing has elapsed:

"All candidates have indicated they have completed this section of the examination, we will now proceed."

Proctor – Verbal Instructions: Read if the timer goes off before all candidates have stepped back, please read the following statement to all candidates:

3. EXFOLIATING THE FACE WITH PRODUCT, USING IMPLEMENT OR MATERIALS, INCLUDING TOWEL STEAMING (10 minutes)

Proctor – Verbal Instructions: Read to all candidates:

- "You will perform exfoliating the face."
- "You will apply exfoliating product to the entire face and manipulate using an implement or material and include towel steaming."
- "You will be expected to follow all client protection, safety and infection control procedures."
- "You will have 10 minutes to complete this section."
- "You will be informed when you have 5 minutes remaining."
- "Step back to indicate you have finished."
- (1) "The instructions will be repeated."
- (2) "You may begin."

Candidates will be evaluated on the following tasks:

- 3.1 Exfoliating the face supplies are labeled in English
- 3.2 Implements and supplies are visibly clean
- 3.3 Applies exfoliating product over face and manipulates with implement or material excluding eyes and mouth
- 3.4 Steam towel is applied and removed
- 3.5 Removes residual product
- 3.6 Items to be disinfected, soiled linens, and trash are disposed of in a correct manner throughout section

Proctor – Verbal Instructions: Read if all candidates have stepped back to indicate they have completed the section before the timing has elapsed:

"All candidates have indicated they have completed this section of the examination, we will now proceed."

Proctor – Verbal Instructions: Read if the timer goes off before all candidates have stepped back:

4. MASSAGING THE FACE WITH PRODUCT (10 minutes)

Proctor – Verbal Instructions: Read to all candidates:

- "You will perform massaging the face."
- "You will be expected to follow all client protection, safety and infection control procedures."
- "You will have 10 minutes to complete this section."
- "You will be informed when you have 5 minutes remaining."
- "Step back to indicate you have finished."
- (1) "The instructions will be repeated."
- (2) "You may begin."

Candidates will be evaluated on the following tasks:

- 4.1 Massaging the face supplies are labeled in
- 4.2 Implements and supplies are visibly clean
- 4.3 Distributes massage product over face
- 4.4 Demonstrates effleurage movement
- 4.5 Demonstrates petrissage movement
- 4.6 Demonstrates tapotement movement
- 4.7 Demonstrates friction movement
- 4.8 Removes residual massage product

Proctor – Verbal Instructions: Read if all candidates have stepped back to indicate that they have completed the section before the timing has elapsed:

"All candidates have indicated they have completed this section of the examination. Please do nothing until the next verbal instructions are given."

Proctor – Verbal Instructions: Read if the timer goes off before all candidates have stepped back:

"Please stop working. Please do nothing until the next verbal instructions are given."

Proctor – Verbal Instructions: Read to all candidates:

- "You will breakdown your work area and dispose of supplies used in the previous sections of the examination."
- "You will be expected to follow all client protection, safety and infection control procedures."
- "You will have 5 minutes to complete this section."
- "You will be informed when you have 2 minutes remaining."
- "Do not set up or perform any services until the verbal instructions have been given and you are instructed to begin."
- "Step back to indicate you have finished."
- (1) "The instructions will be repeated."
- (2) "You may begin."

Candidates will be evaluated on the following tasks:

4.9 Items to be disinfected, soiled linens, and trash are disposed of in a correct manner throughout section

NIC Esthetics Practical Examination – Massaging the face with product (continued)

Proctor – Verbal Instructions: Read if all candidates have stepped back to indicate they have completed the section before the timing has elapsed:

"All candidates have indicated they have completed this section of the examination, we will now proceed."

Proctor – Verbal Instructions: Read if the timer goes off before all candidates have stepped back: "*Please stop working*."

5. WORK AREA AND <u>NEW</u> CLIENT PREPARATION, AND SET UP OF SUPPLIES (15 minutes)

Proctor – Verbal Instructions: Read to all candidates:

- "You will prepare your work area for a <u>NEW</u> client."
- "You will set up the universal supplies you will use for the remainder of the examination."
- "You will also set up for the following sections of the examination:

Hair Removal of the Eyebrows by Tweezing and Using Simulated Soft Wax,

Facial Mask,

Facial Makeup."

- (1) "The instructions will be repeated."
- (2) "You may begin."

Candidates will be evaluated on the following tasks:

- 5.1 Disinfects all work areas completely with product labeled in English as EPA-registered, hospital-grade disinfectant
- 5.2 Sanitizes hands with product labeled in English
- 5.3 Universal supplies are labeled in English
- 5.4 Applies new protective covering to model's hair and body
- 5.5 Items to be disinfected, soiled linens, and trash are disposed of in a correct manner throughout section

Proctor – Verbal Instructions: Read if all candidates have stepped back to indicate they have completed the section before the timing has elapsed:

"All candidates have indicated they have completed this section of the examination, we will now proceed."

Proctor – Verbal Instructions: Read if the timer goes off before all candidates have stepped back:

[&]quot;You will prepare your client for services."

[&]quot;You will be expected to follow all client protection, safety and infection control procedures."

[&]quot;You will have 15 minutes to complete this section."

[&]quot;You will be informed when you have 8 minutes remaining."

[&]quot;Do not demonstrate any procedures until the verbal instructions are given and you are instructed to begin."

[&]quot;Step back to indicate you have finished."

6. HAIR REMOVAL OF THE EYEBROWS BY TWEEZING AND USING SIMULATED SOFT WAX (Untimed)

Proctor – Verbal Instructions: Read to all candidates:

- "You will perform hair removal of the eyebrows by tweezing and using simulated soft wax."
- "You will demonstrate hair removal from one eyebrow by tweezing."
- "You will demonstrate hair removal from the other eyebrow using simulated soft wax."
- "You will be expected to follow all client protection, safety and infection control procedures."
- "You will be instructed individually by the examiner to demonstrate the tweezing and soft wax procedures."
- "This is an untimed section."
- "Do not begin to demonstrate the tweezing and soft wax procedures until instructed individually by the examiner to do so."
- (1) "The instructions will be repeated."

HAIR REMOVAL OF EYEBROWS - TWEEZING

Candidates will be evaluated on the following tasks:

- 6.1 Hair removal of the eyebrows supplies are labeled in English
- 6.2 Implements and supplies are visibly clean

Examiner – Verbal Instructions: Read to each candidate individually:

"Please demonstrate hair removal of the eyebrow by tweezing."

- 6.3 Candidate wears gloves
- 6.4 Applies antiseptic to eyebrow area
- 6.5 Holds skin taut
- 6.6 Demonstrates tweezing of hair in direction of hair growth
- 6.7 Applies antiseptic to treated area

HAIR REMOVAL OF EYEBROWS - SIMULATED SOFT WAX

Examiner – Verbal Instructions: Read to each candidate individually:

"Please demonstrate hair removal of the eyebrow using simulated soft wax."

- 6.8 Applies antiseptic to eyebrow area
- 6.9 Uses absorbent material or product to dry eyebrow area
- 6.10 Tests temperature of simulated soft wax product on wrist
- 6.11 Applies simulated soft wax product along entire length of eyebrow in direction of hair growth
- 6.12 Smoothes wax strip over simulated soft wax product
- 6.13 Holds skin taut
- 6.14 Removes wax strip in opposite direction of hair growth
- 6.15 Applies antiseptic to treated area
- 6.16 Applies post-epilation product to treated area

NIC Esthetics Practical Examination – Hair Removal of the Eyebrows by Tweezing and Using Simulated Soft Wax (continued)

Examiner – Verbal Instructions: Read to each candidate individually after hair removal of the eyebrows by tweezing and using simulated soft wax has been examined:

"Please step back and do nothing until the next verbal instructions are given."

6.17 Items to be disinfected, soiled linens, and trash are disposed of in a correct manner throughout section

Proctor – Verbal Instructions: Read to all candidates once examiners have completed assessment for this section:

"All examiners have indicated they are ready to proceed."

7. FACIAL MASK AND CONCLUSION OF FACIAL SERVICE (10 minutes)

Proctor – Verbal Instructions: Read to all candidates:

- "You will apply a facial mask and conclude the facial service."
- "You will be expected to follow all client protection, safety and infection control procedures."
- "You will have 10 minutes to complete this section."
- "You will be informed when you have 5 minutes remaining."
- "Step back to indicate you have finished."
- (1) "The instructions will be repeated."
- (2) "You may begin."

Candidates will be evaluated on the following tasks:

- 7.1 Facial mask supplies are labeled in English
- 7.2 Implements and supplies are visibly clean
- 7.3 Applies mask to cover face excluding eyes and lips
- 7.4 Removes mask
- 7.5 Applies toner/astringent
- 7.6 Applies moisturizer
- 7.7 Items to be disinfected, soiled linens, and trash are disposed of in a correct manner throughout section

Proctor – Verbal Instructions: Read if all candidates have stepped back to indicate they have completed the section before the timing has elapsed:

"All candidates have indicated they have completed this section of the examination, we will now proceed."

Proctor – Verbal Instructions: Read if the timer goes off before all candidates have stepped back:

8. FACIAL MAKEUP (20 minutes)

Proctor – Verbal Instructions: Read to all candidates:

- "You will apply facial makeup."
- "You are expected to brace when working around the eye and mouth areas."
- "You will be expected to follow all client protection, safety and infection control procedures."
- "You will have 20 minutes to complete this section."
- "You will be informed when you have 10 minutes remaining."
- "Step back to indicate you have finished."
- (1) "The instructions will be repeated."
- (2) "You may begin."

Candidates will be evaluated on the following tasks:

- 8.1 Facial makeup supplies are labeled in English
- 8.2 Implements and supplies are visibly clean
- 8.3 Applies protective covering to shoulders
- 8.4 Secures hair off face
- 8.5 Applies foundation to cover face
- 8.6 Applies powder to face
- 8.7 Applies blush
- 8.8 Grooms eyebrows
- 8.9 Applies eyeshadow
- 8.10 Applies eyeliner
- 8.11 Applies mascara
- 8.12 Applies lip liner
- 8.13 Applies lip color
- 8.14 Items to be disinfected, soiled linens, and trash are disposed of in a correct manner throughout section

Proctor – Verbal Instructions: Read if all candidates have stepped back to indicate they have completed the section before the timing has elapsed:

"All candidates have indicated they have completed this section of the examination, we will now proceed."

Proctor – Verbal Instructions: Read if the timer goes off before all candidates have stepped back:

9. BLOOD EXPOSURE PROCEDURE (10 Minutes)

Proctor – Verbal Instructions: Read to all candidates:

"You will demonstrate the blood exposure procedure."

"You will imagine the following scenario: During a service, your client has sustained a minor cut—to the forehead. The injury is such that you can continue with the service. You have not come in contact with the blood and your work area has not been contaminated. You are expected to demonstrate the proper procedure for a blood exposure."

- (1) "The instructions will be repeated."
- (2) "You may begin."

Candidates will be evaluated on the following tasks:

- 9.1 Blood exposure supplies and materials are labeled in English
- 9.2 Removes materials from first aid kit
- 9.3 Supplies and materials are visibly clean
- 9.4 Candidate wears gloves
- 9.5 Cleans injured area with antiseptic
- 9.6 Covers with dressing that is absorbent and secured
- 9.7 Disposes of all contaminated supplies

Proctor – Verbal Instructions: Read if all candidates have stepped back to indicate they have completed the section before timing has elapsed:

"All candidates have indicated they have completed this section. Please do nothing until the next verbal instructions are given."

Proctor – Verbal Instructions: Read if the timer goes off before all candidates have stepped back:

"Please stop working. Please do nothing until the next verbal instructions are given."

[&]quot;You will be expected to follow all client protection, safety and infection control procedures."

[&]quot;You will have 10 minutes to complete this section."

[&]quot;You will be informed when you have 5 minutes remaining."

[&]quot;Step back to indicate you have finished."

11. PARTICLE MICRODERMABRASION ON THE FOREHEAD (10 minutes)

Proctor – Verbal Instructions: Read to all candidates:

"You have 2 minutes to set up the supplies for the Particle Microdermabrasion section of this examination. Please do not begin any procedures until the verbal instructions have been read and you are instructed to begin."

"Step back to indicate you have finished."

- (1) "The instructions will be repeated."
- (2) "You may begin."

Proctor – Verbal Instructions: Read if all candidates have stepped back to indicate they have completed the section before timing has elapsed:

"All candidates have indicated they have completed this section of the examination, we will now proceed."

Proctor – Verbal Instructions: Read if the timer goes off before all candidates have stepped back:

"Please stop working."

Proctor – Verbal Instructions: Read to all candidates:

- "You will perform particle microdermabrasion."
- "You will demonstrate horizontal and vertical strokes on the forehead."
- "You will be expected to follow all client protection, safety and infection control procedures."
- "You will have 10 minutes to complete this section."
- "You will be informed when you have 5 minutes remaining."
- "Please step back to indicate that you have finished."
- (1) "The instructions will be repeated."
- (2) "You may begin."

Candidates will be evaluated on the following tasks:

- 11.1 Particle microdermabrasion supplies are labeled in English
- 11.2 Implements and supplies are visibly clean
- 11.3 Applies degreaser/prep solution
- 11.4 Dries excess moisture
- 11.5 Applies eye protection to model
- 11.6 Candidate wears eye protection and mask that covers mouth and nose
- 11.7 Candidate wears gloves
- 11.8 Holds skin taut
- 11.9 Demonstrates vertical strokes with simulated hand piece across entire forehead.

 Cord must be attached to hand piece
- 11.10 Demonstrates horizontal stroke with simulated hand piece across entire forehead. Cord must be attached to hand piece
- 11.11 Removes particles from treated area

NIC Esthetics Practical Examination – Particle Microdermabrasion on the Forehead (continued)

11.12 Items to be disinfected, soiled linens, and trash are disposed of in a correct manner throughout section

Proctor – Verbal Instructions: Read if all candidates have stepped back to indicate they have completed the section before the timing has elapsed:

"All candidates have indicated they have completed this section of the examination, we will now proceed."

Proctor – Verbal Instructions: Read if the timer goes off before all candidates have stepped back: "*Please stop working.*"

12. EYELASH ENHANCEMENT (10 minutes)

Proctor – Verbal Instructions: Read to all candidates:

"You have 2 minutes to set up the supplies for Eyelash Enhancement section of this examination. Please do not begin any procedures until the verbal instructions have been read and you are instructed to begin."

- "Step back to indicate you have finished."
- (1) "The instructions will be repeated."
- (2) "You may begin."

Proctor – Verbal Instructions: Read if all candidates have stepped back to indicate they have completed the section before timing has elapsed:

"All candidates have indicated they have completed this section of the examination, we will now proceed."

Proctor – Verbal Instructions: Read if the timer goes off before all candidates have stepped back:

"Please stop working."

Proctor – Verbal Instructions: Read to all candidates:

- "You will apply eyelash enhancement."
- "You will add a complete eyelash band to the full length of the lash line of both eyes."
- "You are expected to brace when working around the eyes."
- "You will be expected to follow all client protection, safety and infection control procedures."
- "You will have 10 minutes to complete this section."
- "You will be informed when you have 5 minutes remaining."
- "Step back to indicate you have finished."
- (1) "The instructions will be repeated."
- (2) "You may begin."

Candidates will be evaluated on the following tasks:

- 12.1 Eyelash enhancement supplies are labeled in English
- 12.2 Implements and supplies are visibly clean
- 12.3 Brushes lashes to remove foreign matter

- 12.4 Measures and cuts band to appropriate length *PRIOR* to application
- 12.5 Applies adhesive to the band
- 12.6 Applies band starting from inner corner of the eye
- 12.7 Applies band so lashes follow natural lash line
- NIC Esthetics Practical Examination Eyelash Enhancement (continued)
- 12.8 Items to be disinfected, soiled linens, and trash are disposed of in a correct manner throughout section

Proctor – Verbal Instructions: Read if all candidates have stepped back to indicate they have completed the section before the timing has elapsed:

"All candidates have indicated they have completed this section of the examination, we will now proceed."

Proctor – Verbal Instructions: Read if the timer goes off before all candidates have stepped back:

"Please stop working.

CANDIDATE CLEANUP AND FINAL SUMMARY

Proctor – Verbal Instructions: Read to all candidates at the conclusion of the examination:

"All examiners have indicated they have completed their assessment."

"Make sure that all kit supplies and disposable materials are taken with you."

"This concludes the National Interstate Council of State Boards of Cosmetology, National Cosmetology Practical Examination."

"Thank you for your participation"

SUGGESTED EXAMINATION SUPPLIES

Information related to labeling of supplies:

- ALL supplies must be labeled in English
- No other languages can be present unless an original manufacturer's label is present
- Original manufacturers' labels MUST have English and may be multi-language
- All other created labels must be only English

EXAMINATION UNIVERSAL/GENERAL SUPPLIES

- candidate supply kit to serve as dry storage area (must be closeable)
- hospital grade (level), EPA-registered disinfectant with manufacturer's label that demonstrates bactericidal, fungicidal and virucidal properties must be used (must be actual disinfectant)
- hand sanitizer and manufacturer's label (must be actual hand sanitizer)
- container labeled "to be disinfected"
- bag or container labeled "soiled linens"
- bag or container labeled "trash"
- head and body drapes
- bowl and/or container of water (if used)
- paper towel, tissues
- tissues, gauze pad, cotton rounds, sponges
- applicators, spatula(s)
- first aid kit

CLEANSING OF THE FACE

- cleanser
- astringent or toner

EXFOLIATING AND STEAMING THE FACE SUPPLIES

- exfoliation product
- implement or material to exfoliate
- wet steam towel(s)

MASSAGING THE FACE SUPPLIES

massage product

HAIR REMOVAL OF THE EYEBROWS SUPPLIES

- gloves
- tweezers
- antiseptic
- wax applicator(s)
- wax strip(s)
- simulated soft wax
- post-epilation product

FACIAL MASK SUPPLIES

- mask product (product should have color)
- toner/astringent
- moisturizer
- mask applicator

FACIAL MAKEUP SUPPLIES

- head band and body drape
- palette
- make up applicator(s)
- tissue, gauze, or cotton rounds
- foundation, powder, and blush
- eye shadow, eyeliner, and mascara
- lip liner and lip color

BLOOD EXPOSURE PROCEDURE SUPPLIES

bag for disposal of blood-contaminated materials

PARTICLE MICRODERMABRASION SUPPLIES

- hand piece or simulated hand piece with at least a 4-foot tubing or simulated tubing attached
- simulated degreaser/prep solution
- bowl and water (if used)
- gloves
- tissue, gauze, or cotton rounds, sponges
- eye protection (for client)
- eye protection (for candidate)(prescription eyeglasses are suitable)
- face mask (for candidate)
- dry material for brushing

EYELASH ENHANCEMENT SUPPLIES

- head band/drape
- lash brush
- eyelash bands (must be a length longer than natural lash line)
- eyelash adhesive
- tweezers
- scissors